

Advanced Tube Technology for Urea Plants





MST history and product range	3
Processes and materials used for urea plants	4
Bimetallic tubes	5
Corrosion and testing methods	6
Welding working practices	8
Proven manufacturing and quality processes	9
MST supply	10

Seamless stainless steel and nickel-based alloy tubes and pipes are our everyday passion and our history at Mannesmann Stainless Tubes. As early as 1885 Reinhard and Max Mannesmann invented a rolling process for the production of seamless steel tubes in Remscheid, Germany. In the 1890's they developed it futher until it reached marketability: the production method they invented was the pilger process, which still is widely in use today.

Our group integrates the tradition of three seamless stainless steel worlds (Mannesmann, Dalmine and Vallourec). Resulting in "DMV Stainless" from this international merger in 1994, DMV became a part of Salzgitter group in 2003 and adjusted its name to Salzgitter Mannesmann Stainless Tubes in 2008.

With an international network of plants and offices, we are a global top player in our markets and a consistently reliable business partner, ensuring quick and customer focused answers to changing market requirements.

Our customers profit from one of the most comprehensive product ranges in our business:

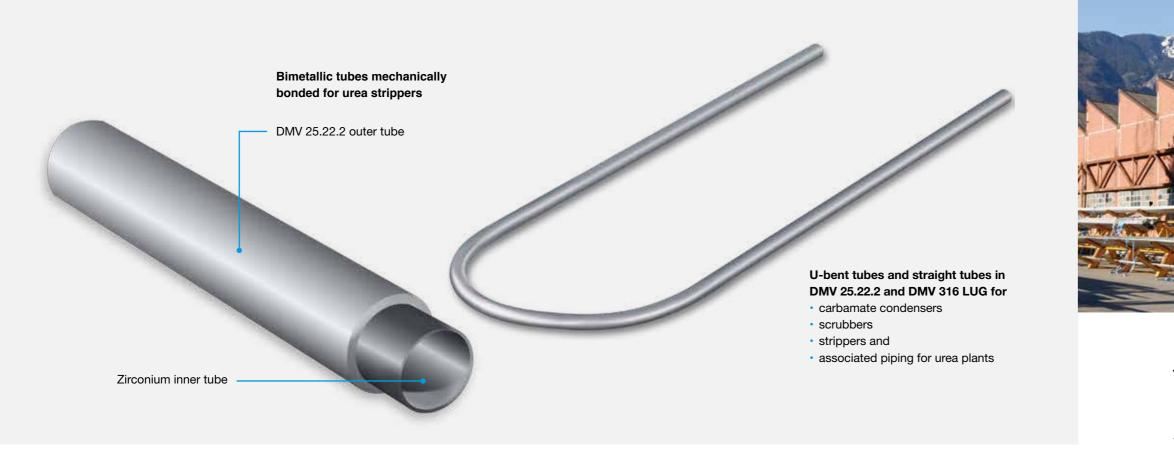
 from small instrumentation tubing to large pipe sizes with outside diameters from 6 to 250 mm (from 0.24 up to 9.84 inches) and with wall thicknesses from 0.5 up to 50 mm (from 0.02 up to 1.97 inches) in materials from standard austenitic stainless, duplex and super-duplex steels to highly sophisticated nickel-based alloys – this variety offers highest corrosion resistance, heat resistance and/or high-temperature, high-strength materials.

We combine high quality products for critical environments with efficient and reliable services: our customers thus enjoy a supportive personal account management.

Ongoing cycles of investment ensure that we work according to the latest technical standards. This gives us the trustworthiness to equip the so called "critical spots" of customers' plants, products and processes with the special qualities of our tubes and pipes.

Typically, these "critical" service conditions are defined e.g. by

- high temperatures
- high pressure
- · aggressive media (acids or basic)



Materials used for urea plants

Urea's share in the world-wide production of nitrogen-based fertilizers is around 40 %.

The best known production processes include those developed by Snamprogetti, Stamicarbon, Toyo Engineering and Urea Casale. In the process, liquid ammonia and gaseous carbon dioxide are converted in a reactor under pressure (150-200 bar) at high temperature (180-190°C) to ammonium carbamate, urea and water.

$CO_2 + 2NH_3 \longrightarrow NH_2COONH_4$ $NH_2COONH_4 \longrightarrow (NH_2)_2CO + H_2O$

Modern energy-efficient processes foresee the extraction of the carbamate, not transformed into urea, in a stripping column working at the same pressure as the reactor while the off-gas from the stripper is condensed in the carbamate condenser also working at the pressure of the reactor and the stripper. Condensation heat is recovered as steam. Ammonium carbamate at approximately 180-250°C and 150 bar is extremely aggressive to materials. The customary steels of 304 L / 316 L type cannot withstand such conditions. For this reason, special "urea" steels have been developed: DMV 316 L Urea Grade (UNS S 31603). Its increased nickel content (more than 13%) gives it improved resistance to corrosion and, in conjunction with a small addition of nitrogen secures austenitic stability. The DMV 25.22.2 (25.22.2 Cr Ni Mo) stainless steel has even better resistance to austenitic decomposition and corrosive attack, and is the preferred material for the highly susceptible parts of equipment. In order to provide high operating flexibility limiting at the same time the contents of oxygen necessary for passivation, Snamprogetti has employed titanium for the stripper and subsequently has patented and now is routinely using special bimetallic tubes lined with zirconium.

Bimetallic tubes

The bimetallic tubes for urea strippers have been developed and patented by Snamprogetti. These consist of two concentric tubes: an external tube in DMV 25.22.2 having a minimum thickness of 2 mm, and an internal tube in zirconium Gr. 702 having a minimum thickness of 0.7 mm. The two tubes are fabricated separately according to Snamprogetti specifications, then they are assembled and drawn. During the drawing operation, proper bonding according to Snamprogetti specification is obtained.



The first bimetallic tube for a Snamprogetti urea stripper has been manufactured in our German factory in the 80's. In 1990 Snamprogetti put into operation, in the USA, the first urea stripper with the bimetallic tubes made by MST. Our Italian factory has supplied all the bimetallic tubes for the urea stripper of the largest single stream urea plant of the world in Argentina (Profertil Baja Blanca), and for some further considerable projects in China and India.

Only approved suppliers can produce bimetallic tubes. No more than two other companies in the world are qualified besides MST.



Ever since the early development of industrial processes based on direct reaction between ammonia and carbon dioxide, urea plant designers and owners have been faced with the problem of corrosion. Silver and lead have been widely used as lining materials to protect the surface of some apparatus. This was a serious shortcoming for many years since it not only endangered the good performance of urea plants but it was also an obstacle to the efficiency improvements of the process itself. The situation has now considerably changed, but the process conditions, temperature, pressure and particular fluid composition at the various operating stages of the process and the presence of intermediate compounds still require not only a careful selection of construction materials but also an adequate design.

Austenitic tubes for urea applications are also available in the U-bent version. The high deformability of material allows cold bending down to a very small bending radius. Annealing after cold bending is an optional treatment offered by MST.

Corrosion mechanism and testing methods

The two types of mechanism found are active corrosion and intergranular corrosion:

Active corrosion can be prevented by injecting oxygen and using metals which are easily passivated. Intergranular corrosion of passive steel selectively attacks the grain boundaries of metals. It is caused by the highly oxidizing action of oxygencontaining urea-carbamate solution, a low NH3/CO2 ratio

the intergranular corrosion can be improved by optimizing the amount of passivation oxygen injected to protect materials by operating at a higher NH3/CO2 ratio, and by improving the corrosion resistance of the grain boundary through the use of austenite/ferrite control or by using materials with a lower carbon/high chromium content.

The most common test for evaluating stainless steel grades in nitric acid and in the high-pressure synthesis loop of a urea plant is the Huey test according to ASTM A 262 practice C.

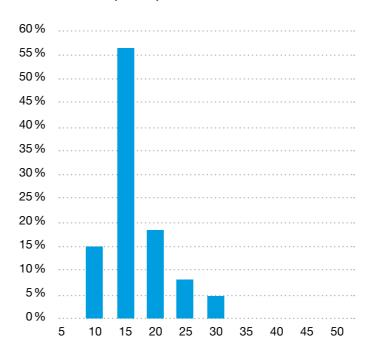
The Huey test defines the degree of homogeneity of the austenitic structure as precipitated phases lead to intercrystalline attack and thus to an increased weight loss in the transpassive range. Increased corrosion rates in the Huey test clearly indicate a poor process during tube production, heat treatment and welding.

For the metallurgy of the stainless steel grade it is a must:

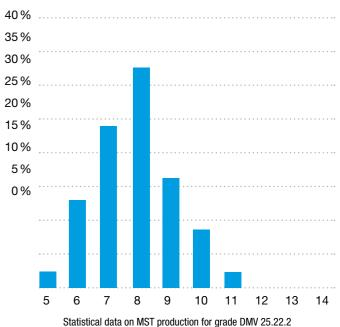
- · to secure optimal homogeneity of structure by choice of
- suitable combinations of hot/cold working and heat treatment
- to avoid sensitizing and precipitation
- to avoid coarse grain structures

For urea production plants, the corrosiveness of the chemicals involved in the process shall be taken into special account. This applies not only to material selection, but also to the metallurgical processes and the fabrication of alloy steels. Only a limited content of impurities and some special measures taken during heat treatment can ensure corrosion-resistance during operation for the special steel types selected.

Selective attack (micron)



Corrosion rate (micron/month)



The aggressive process fluids in high pressure equipment of urea plants sets high demands on all welds. Some good working practices for stainless steel material welds recommend:

In general during all the equipment fabrication phases including welding, it is necessary to follow proper prescriptions for electrodes, preheating and post weld heat treatment.

In the case of welding of stainless steel materials in contact with the high temperature process solution there are specific rules for urea which are obtained from experience. The most important ones are the following:

Type of filler material

The type of filler material (electrodes, flow rods, flux, etc.) shall be exclusively the one indicated by the licensor.

Welding operators

Welding operators, especially for manual and semi-automatic welds, shall be highly qualified as the welds have to be made with the greatest care.

Cleaning

Weld edges and the adjacent zones shall be absolutely clean. In the high pressure loop equipment of urea plants, pollution by foreign materials is very harmful.

Weld craters

Weld craters must absolutely be avoided.

Roughness

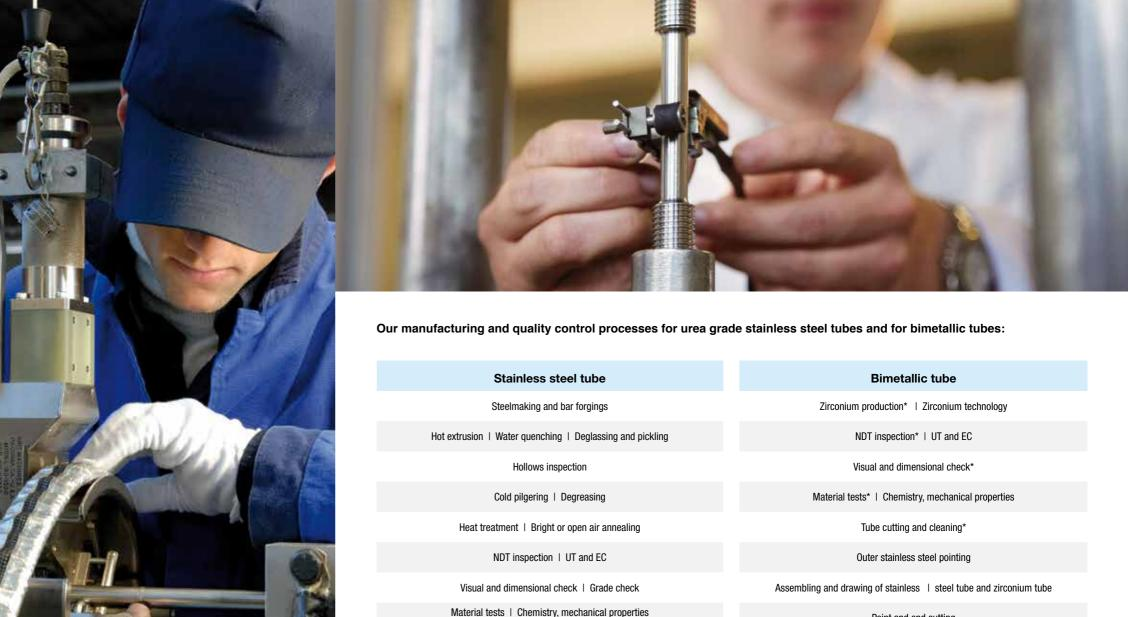
Weld shall be smooth and free from roughness since roughness does not facilitate passivation.

Weld splatter Weld splatter has to be avoided.

 Grinding Weld grinding should be avoided (if possible).

Tube/tube sheet weld

For the tube/tube sheet weld it is suggested to use automatic computerized Tig welding in order to avoid lack of fusion and overheating of tubes.



Corrosion tests | Micrographic examination

Tube cutting and cleaning

Marking and packing

Point and end cutting

Cleaning

Straightening by press

NDT inspection | EC, sound test

Material tests | Bonding test | Corrosion tests | Mechanical properties

Visual and dimensional check | grade check

Marking and packing

*Qualified external supplier



Urea stripper licensed by Snamprogetti

Straight and U-bent tubes can be delivered for use in

- carbamate condensers
- scrubbers
- strippers and
- associated piping

Tubes are delivered in cold or hot finished conditions, depending on size and specification, in the range of

- 6 to 250 mm (from 0.24 up to 9.84 inches) outside diameters and
- 0.5 up to 50 mm (from 0.02 up to 1.97 inches)
 wall thicknesses

Urea grades DMV 25.22.2 and DMV 316 LUG can be delivered in accordance with all commonly used international standards and the specifications of the main engineering and licensor companies. For further technical information about urea grades, i.e. their chemical composition, mechanical, physical and corrosion properties etc., please refer to our specialised technical datasheets.

MST has delivered tubes and pipes to a wide range of worldwide customers in the urea industry. References are available upon request.

For any specific queries, please contact our sales offices.

Mannesmann Stainless Tubes GmbH

Wiesenstrasse 36 45473 Mülheim an der Ruhr Germany Tel.: +49 208 458 - 01 Fax: +49 208 458 - 2640

info@mst.mannesmann.com www.mannesmann-stainless-tubes.com

Salzgitter Mannesmann Stainless Tubes Deutschland GmbH Sales:

Wiesenstrasse 36 45473 Mülheim an der Ruhr Germany Tel.: +49 208 458 2611 Fax: +49 208 458 2641

Production:

Bahnstrasse 61 42859 Remscheid Germany

Salzgitter Mannesmann Stainless Tubes France SAS

Route de Semur 21500 Montbard France Tel.: +33 3 80 89 52 00 Fax: +33 3 80 89 52 26

Mannesmann SOTEP Stainless Tubes

Les Midors Chouday 36100 Issoudun France Tel.: +33 2 54 21 25 39 Fax: +33 2 54 21 77 93

Salzgitter Mannesmann Stainless Tubes Italia S.r.l.

Via Piò 30 24062 Costa Volpino (BG) Italy Tel.: +39 35 975 744 Fax: +39 35 975 803

Salzgitter Mannesmann Stainless Tubes USA, Inc.

12050 West Little York Houston Texas 77041 USA Tel.: +1 713 466 7278 Fax: +1 713 466 3769 MST Urea Plants EN 04/2018 www.heselsvomberg.de

